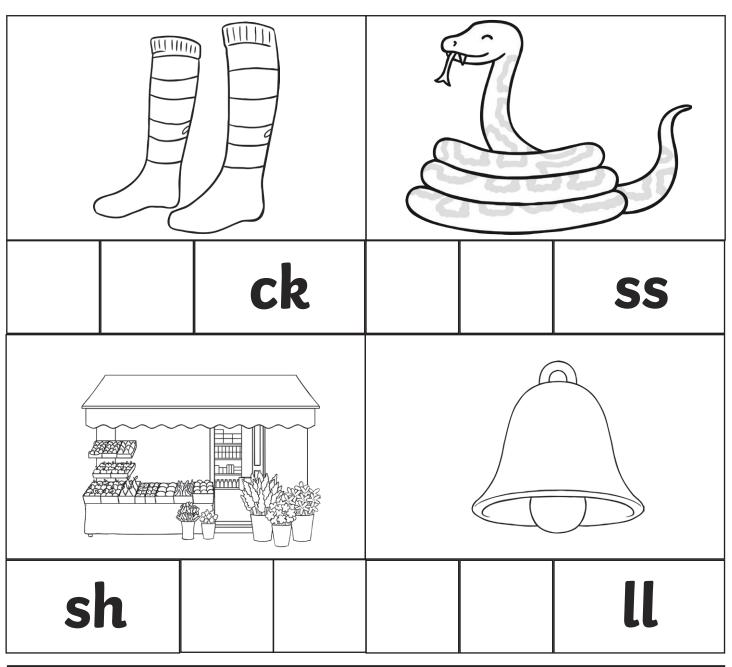
Cut and Paste Worksheet

Directions: Cut and paste the letters to make the word for the picture in the box.



twinkl

Page 1 of 3


visit twinkl.com



е	b	i	h
0	S	0	p

Cut and Paste Worksheet

Directions: Cut and paste the letters to make the word for the picture in the box.



twinkl

Page 2 of 3


visit twinkl.com



ch	i	r	f
i	ee	n	r

Cut and Paste Worksheet

Directions: Cut and paste the letters to make the word for the picture in the box.



twinkl

Page 3 of 3

visit twinkl.com



u	ck		i
l	p	th	t